# 2011 AIMS<sup>2</sup> Program Completion Study

Exploring Program Completion and Persistence among AIMS<sup>2</sup> Scholars Mineh Sahakian and Nathan Durdella

Seventh Annual External Advisory Committee Meeting

June 7, 2018

**CSUN**<sub>®</sub>

COLLEGE OF ENGINEERING AND COMPUTER SCIENCE

## Background

- Introduction
  - Longitudinal study based on the AIMS<sup>2</sup> 2011 HSI-STEM award

### • Purpose

- Investigate the overall 3-year (from transfer) program completion (graduation) rate and persistence rate of AIMS<sup>2</sup> students.
- Understand the role of gender, major and ethnicity on completion rates of students in the AIMS<sup>2</sup> program.

# Methods

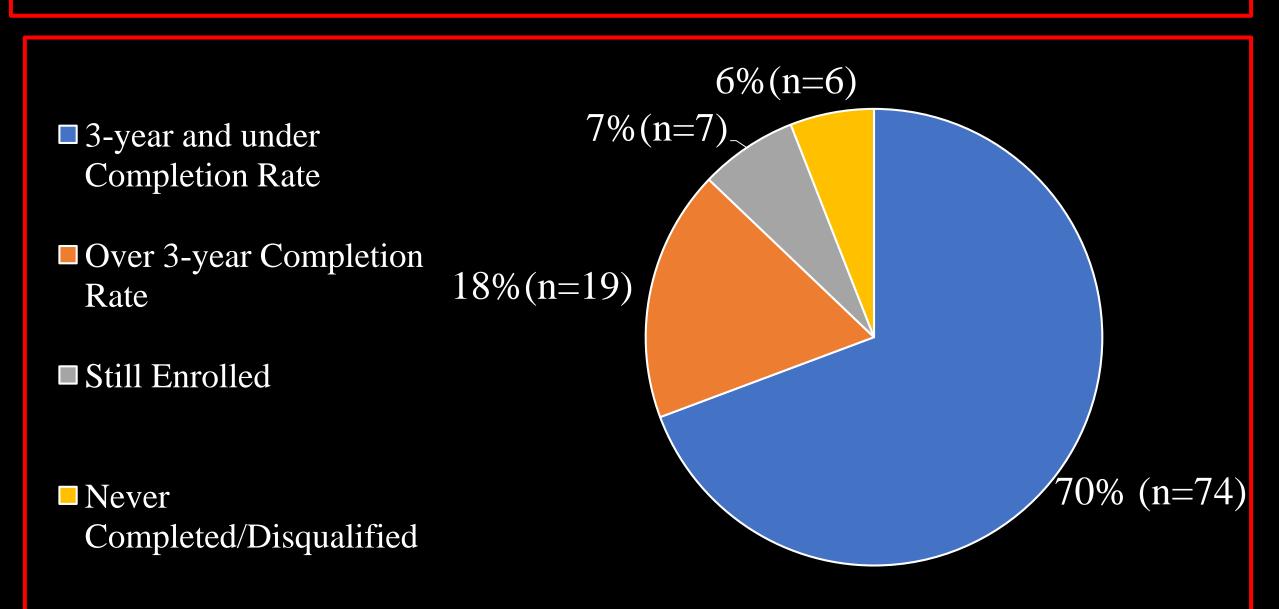
#### • Data sources and sample

- AIMS<sup>2</sup> program data collected from 2011 2017 cohorts
  - Data updated to start-of-term Spring 2018
- AIMS<sup>2</sup> transfer students only—primarily from Glendale Community College and College of the Canyons
- CSUN Counts Institutional Data
- Data analysis procedures
  - Frequency analysis
    - Overall 2011-2014 cohort completion rate
      - Completion rates by gender, race/ethnicity, and major
    - Distribution of 2011-2017 cohort students still enrolled

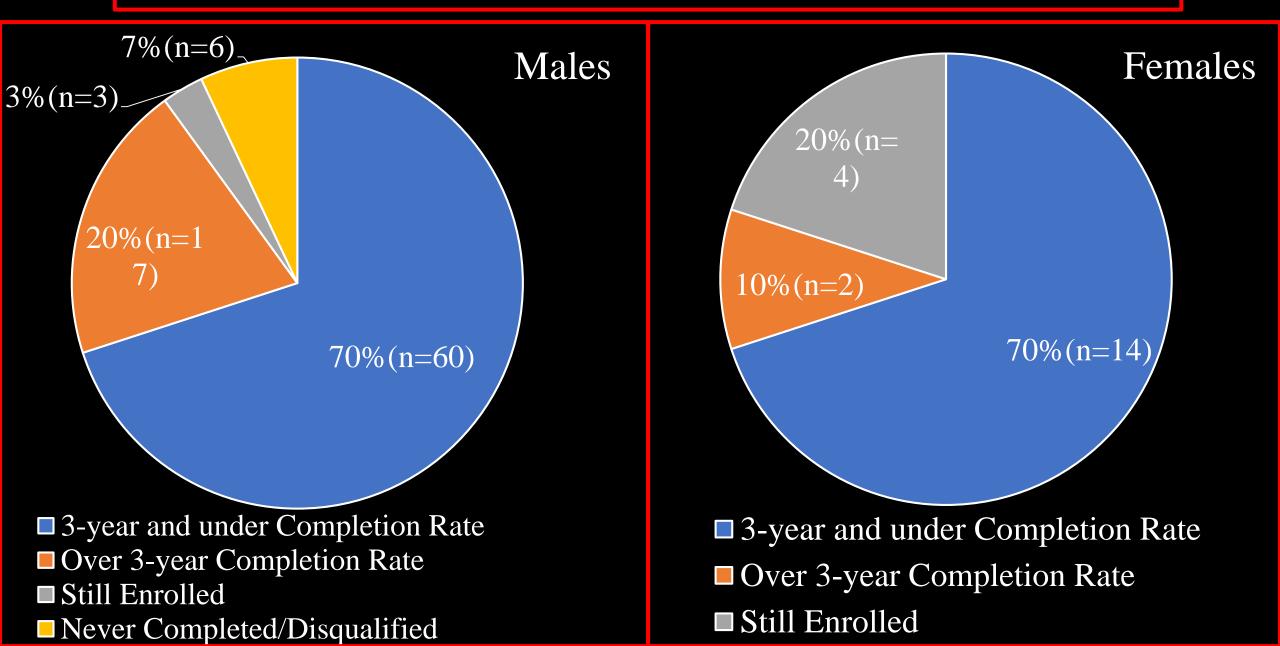
## "Big Picture" Overall Results

- Overall completion rate of 88% of students in 2011-2014 cohorts
  - $\circ$  70% (n=74/106) of students in cohorts 2011-2014 completed the program in 3 years or less.
  - $\circ$  18% (n=19/106) of students in cohorts 2011-2014 completed in over 3 years.
- Gender
  - $\circ$  70% (n=14/20) of females from cohorts 2011-2014 completed in 3 years or less.
  - $\sim$  70% (n=60/86) of males from cohorts 2011-2014 completed in 3 years or less.
- Ethnicity
  - 65% (n=15/23) Hispanic students, 89% (n=24/27) White students, 75% (n=6/8) Asian students and 80% (n=4/5) non-specified students from 2011-2014 completed/3 years or less.
- o Major
  - 80% (n=28/35) students from cohorts 2011-2014 majoring in Mechanical Engineering completed in 3 years or less.
  - 63% (n=10/16) students from cohorts 2011-2014 majoring in Electrical Engineering completed in 3 years or less.

### AIMS<sup>2</sup> Program Completion Rate (Fall 2011 - 2014 Cohorts)



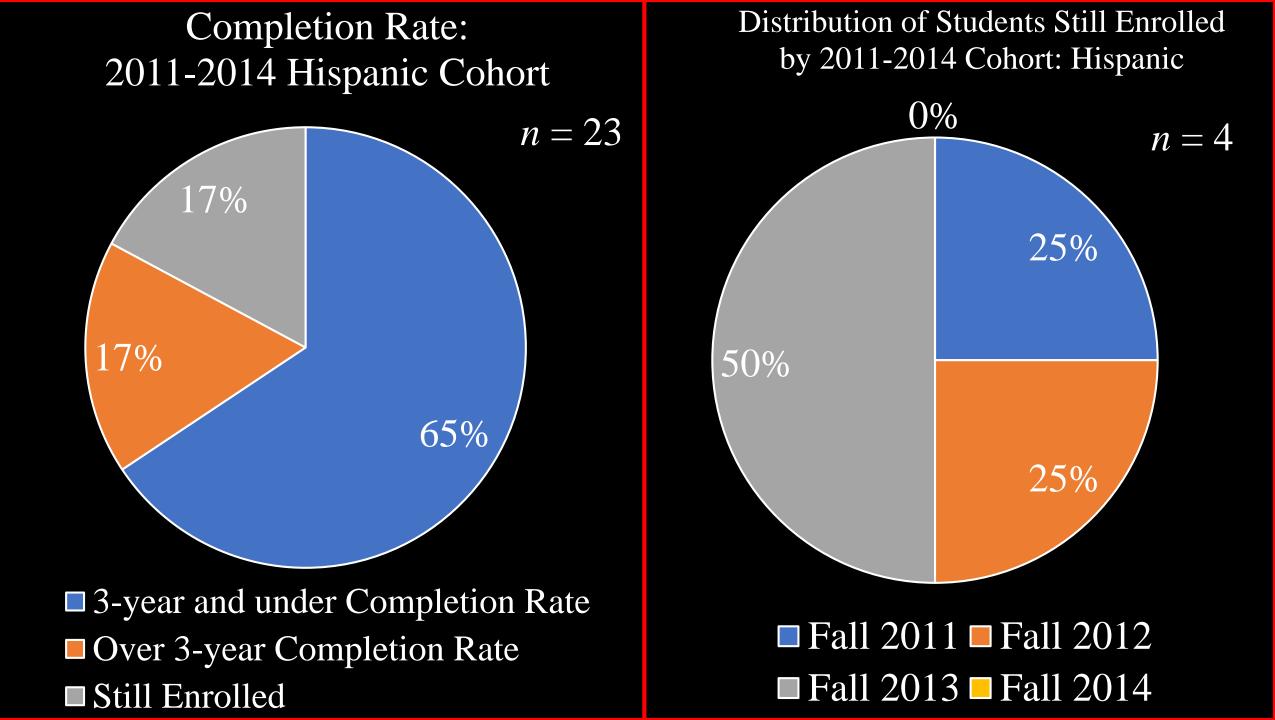
### Completion Rate by Gender (Fall 2011 - 2014)



### Overall 3-year Completion Rate by Ethnicity (Fall 2011 - 2014)

<b>Ethnicity/Race</b>	< 3-year Completion Rate	> <b>3-year Completion</b> <b>Rate</b>	Total Completion/Non— completion Rate
Hispanic	65% (n=15/23)	17% (n=4/23)	82% (n=19/23)
White	89% (n=24/27)	4% (n=1/27)	93% (n=25/27)
Asian	75% (n=6/8)	13% (n=1/8)	88% (n=7/8)
Non-specified	80% (n=4/5)	20% (n=1/5)	100% (n=5/5)

\*No reported completion rate of African American students from cohorts Fall 2011-2014



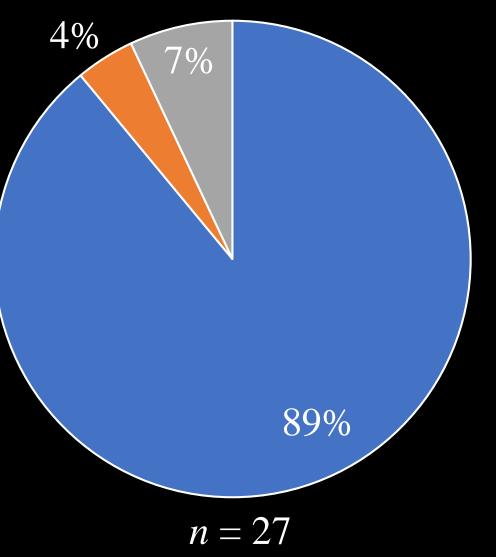
# Completion Rate: 2011-2014 White Cohort

3-year and under Completion Rate

Over 3-year Completion Rate

■ Still Enrolled

n = 2 from Fall 2014 are still enrolled



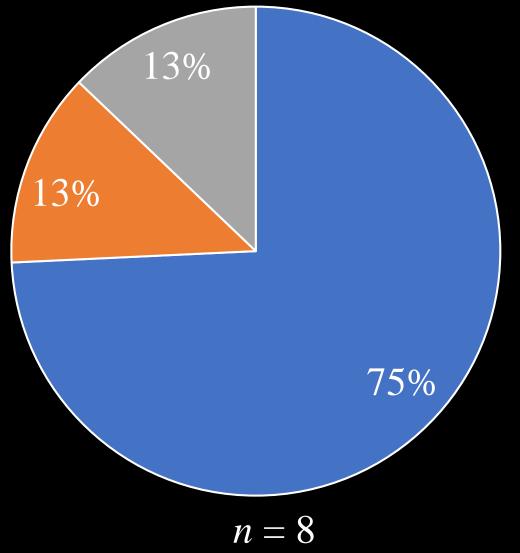
# Completion Rate: 2011-2014 Asian Cohort

3-year and under Completion Rate

Over 3-year Completion Rate

■ Still Enrolled

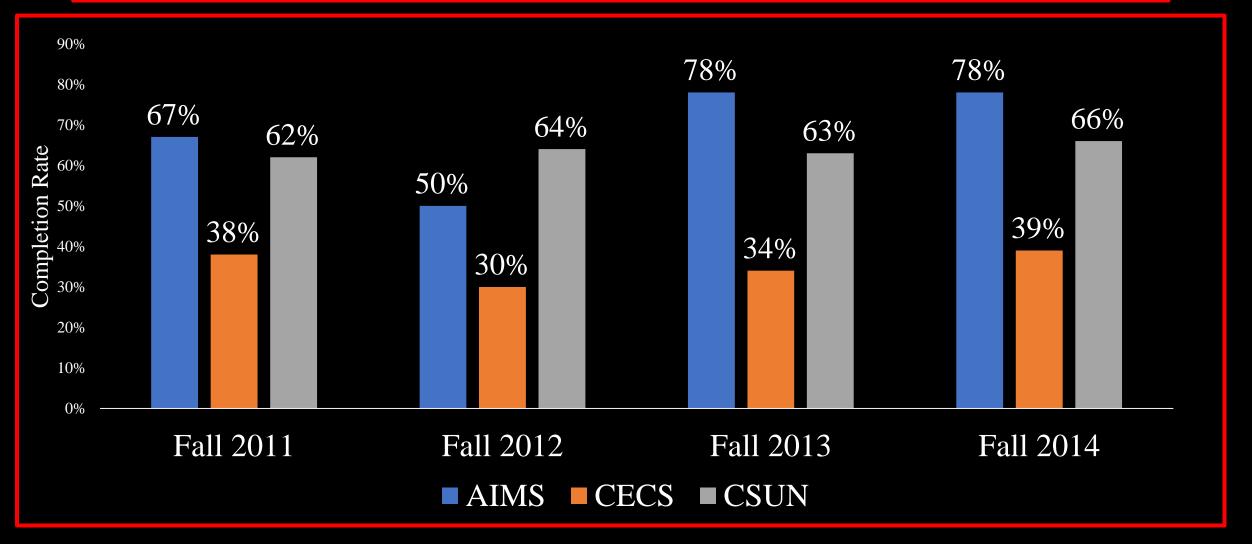
n = 1 from Fall 2013 is still enrolled



#### 3-year Completion Rate by CECS Major (Fall 2011 - 2014)

Major	< 3-year Completion Rate	> 3-year Completion Rate	Total Completion/Non- completion Rate
Mechanical Engineering	80% (n=28/35)	14% (n=5/35)	94% n=(33/35)
Computer Science	44% (n=4/9)	22% (n=2/9)	66% (n=7/9)
Civil Engineering	56% (n=9/16)	25% (n=4/16)	81% (n=13/16)
Electrical Engineering	63% (n=10/16)	19% (n=3/16)	82% (n=13/16)
Manufacturing Systems Engineering	100% (n=3/3)	0% (n=0/3)	100% (n=3/3)
Computer Engineering	60% (n=3/5)	20% (n=1/5)	80% (n=4/5)
Computer Info. Tech.	80% (n=4/5)	20% (n=1/5)	100% (n=5/5)
Construction Management	67% (n=6/9)	33% (n=3/9)	100% (n=9/9)
Computer Science & Applied Math	100% (n=1/1)	0% (n=0/1)	100% (n=1/1)
Engineering Management	100% (n=1/1)	0% (n=0/1)	100% (n=1/1)

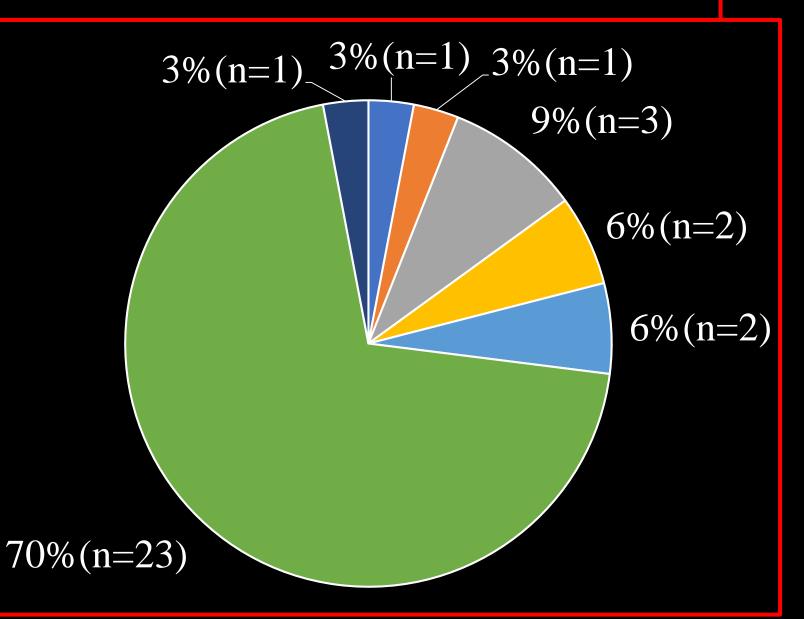
#### 3-year Completion Rate by AIMS<sup>2</sup> Cohort, CECS & CSUN (Fall 2011 – 2014)



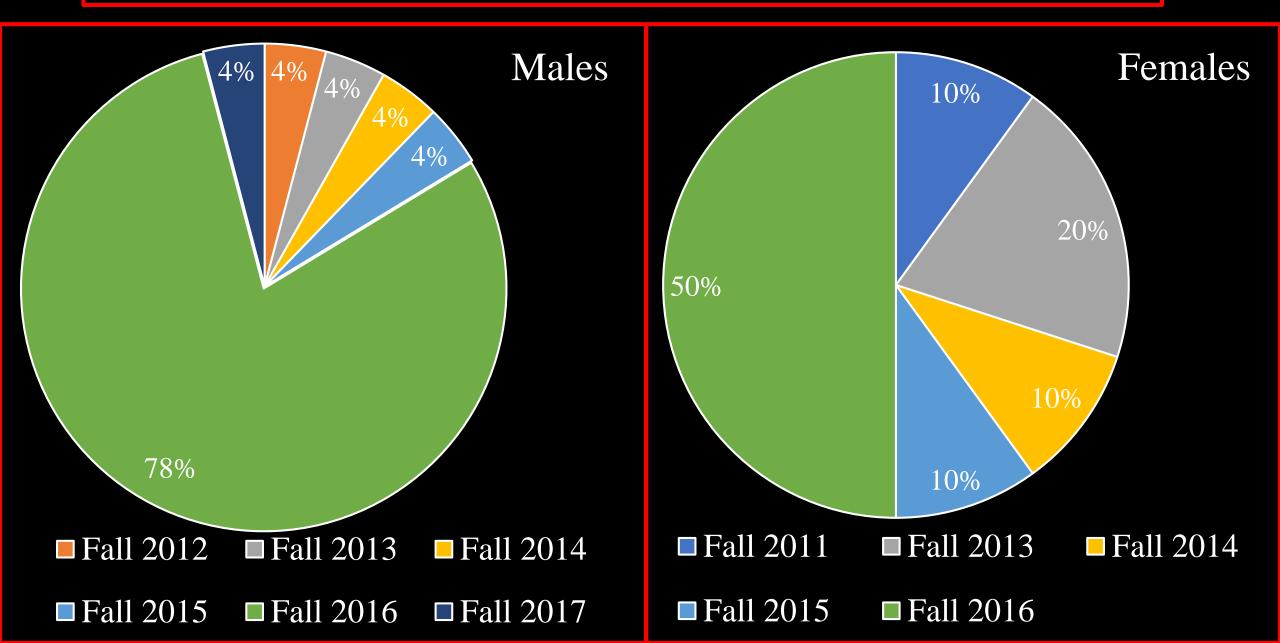
\*Data source: CSUN Counts Pell Grant recipients, Transfer students

#### Distribution of AIMS<sup>2</sup> Students Still Enrolled (Fall 2011 - 2017 Cohorts)





#### Distribution of AIMS<sup>2</sup> Students Still Enrolled by Gender (Fall 2011 - 2017 Cohorts)



## Discussion and Limitations

- Overall, 88% of AIMS<sup>2</sup> students from Fall 2011-2014 cohorts completed the program, and 70% of students from these cohorts completed the program in 3 of fewer year.
- Slightly lower completion rates for female students—but still enrolled!
- Generally high completion rates of students by race/ethnicity with lower overall rates for Hispanic students.
- 3-year completion rates in the AIMS<sup>2</sup> program was higher than completion rates in the College of Engineering and Computer Science.
- Limitations
  - Scope of study's focus on completion rates of AIMS<sup>2</sup> students.
  - Lack of understanding of influencing factors that impact completion.